PROMOTECH





GECKO | GECKO FILLET WELDING TRACTOR

Gecko is a portable mini fillet welder designed to produce consistent high-quality welds.

It features 4-wheel drive system with magnetic traction and a control loop feedback mechanism which provides speed stabilization in all welding positions.

Constant, continuous and repeatable travel speed enables weld bead geometry that is exact to the required specifications, thus reducing costly over welding and decreasing filler metal usage, substantially.

GECKO compact welding carriage weighs only 8 kg (17 lbs).



Applications:

- Trailer manufacturing
- Truck tanks
- Oil tanks
- · Water storage tanks
- Transformers
- Shipyards
- Any application demanding a long, continuous fillet weld

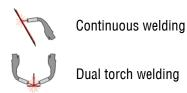


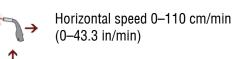
GECKO HS (High Speed)

New special version for specific applications is available now

GECKO HS (High Speed)

with increased horizontal speed up to 220 cm/min (86.6 in/min) is suitable for both speed welding and plasma cutting





Vertical speed 0–100 cm/min (0–39.4 in/min)



Min. path convex radius 1000 mm (3.5 ft)

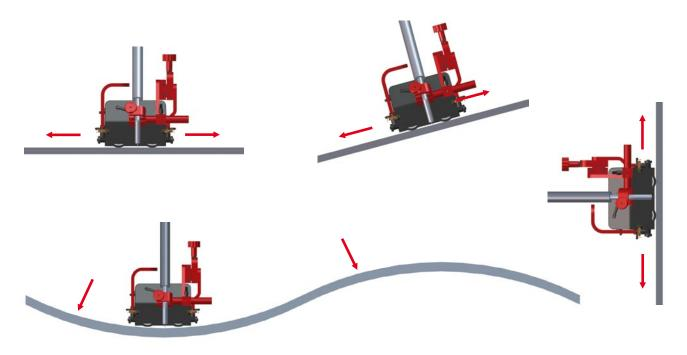


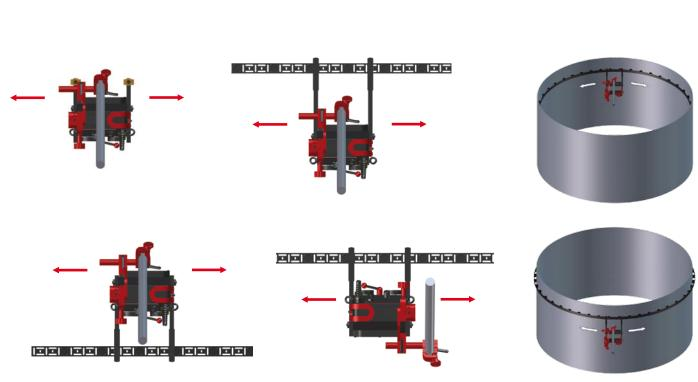
Min. path concave radius 1000 mm (3.5 ft)



Weight 8 kg (18 lbs)

Versatility of Gecko welding tractor applications including out-of-position use





Primary features and benefits of Gecko welding tractor:


- · Compact, lightweight design with durable aluminum cast housing
- Convenient Power Supply 115-230 V 50/60 Hz
- · Positive magnetic traction permits out of position use
- Magnet on/off lever permits easy set up and adjustment on work piece
- Maintenance free 4-wheel drive with worm gear reduction
- · Heat resistant silicone wheels
- Quick clamping Torch Holder mechanism for different types of MIG/MAG torches with diameters of 16-22 mm (5/8" - 7/8"); optionally up to 35 mm (1-3/8")
- Precise torch adjustment with screw drive cross slide
- Multifunctional LED display presetting of travel speed, error codes information
- Closed loop speed control system stabilizes travel speed to reduce weld defects and costly rework
- · Consistent heat input reduces distortion
- Reduced wasted filler metal eliminates over welding
- Automatic arc on/off system initiates welding with travel, simultaneously
- · Capable of carrying and controlling 2 torches
- · Self-guiding roller arms eliminate the need for track
- Multi-surface guiding with user-friendly adjustment of tractor position
- Improves working environment removes operator from heat and fumes









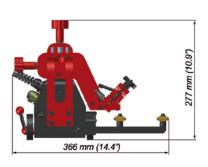




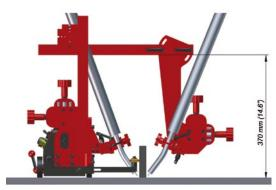
- 1. Drive unit with control panel
- 2. Magnetic adhesion release lever
- 3. Weld contact / Arc ignition socket
- 4. Power supply coupling
- 5. Adjustable guide arm
- 6. Quick clamp torch holder
- 7. Main power switch (0/I)
- 8. Cross slide assembly



Dimensions:








The newest improved guide arms family makes a proper welding tractor positioning even easier.

- 7 different guide types are dedicated to various welding applications and positions
- include a number of fixing grooves for your convenience
- enable simpler, easier and more consistent adjustment of how guide arms stick out
- secure proper tilting of the carriage into a direction of its movement
- maintain a permanent contact with the workpiece
- allow either interval or continuous guide arms adjustment





Each new guide arm has got a number of indented grooves only on one side.

All types of guide arms are available in pairs of 2 pcs: right and left.



Interval adjustment of a degree how much the guide arms stick out



Continuous adjustment of a degree how much the guide arms stick out

TECHNICAL SPECIFICATIONS	GECKO	GECKO HS
Voltage	1~ 115–230 V, 50–60 Hz	1~ 115–230 V, 50–60 Hz
Power	20 W	20 W
Welding position (according to EN ISO 6947 and AWS/ASME)	PA / 1F / 1G PB / 2F PC / 2G PD / 4F PE / 4G PG / 3F / 3G (contact dealer)	PA / 1F / 1G PB / 2F PC / 2G PD / 4F PE / 4G
Torch diameter	16–22 mm (0.63–0.87"); up to 35mm (1.38") option	16–22 mm (0.63–0.87"); up to 35mm (1.38") option
Minimum radius of curved workpiece surface	1000 mm (3.5 ft)	1000 mm (3.5 ft)
Minimum workpiece thickness	4 mm (0.16")	4 mm (0.16")
Ground clearance	4 mm (0.16")	4 mm (0.16")
Horizontal pulling force	150 N	150 N
Vertical pulling force	100 N	N/A
Cross slide adjustment range	0-35 mm (0-1.38") up down, left-right	0-35 mm (0-1.38") up down, left-right
Horizontal speed	0-110 cm/min (0-43.3 in/min)	5-220 cm/min (1.5-86.6 in/min)
Vertical speed	0-100 cm/min (0-39.4 in/min)	N/A
Weight	8 kg (18 lbs)	8 kg (18 lbs)
Welding settings storage	1 (last used)	1 (last used)
Product Code (230 V)	WOZ-0466-10-20-00-0	WOZ-0528-10-20-00-0
Product Code (115 V)	WOZ-0466-10-10-00-0	WOZ-0528-10-10-00-0

Standard accessories



PRW-0466-67-00-00-0 of 2 pcs)



Standard guide arms (set



PWD-0466-18-00-00-0 (230 V CEE) PWD-0466-16-00-00-0 (115 V USA) Power cord 3m (10 ft)



KBL-0466-17-00-00-0 Dual arc ignition cable of 6.5 m (21 ft)



UCW-0466-04-00-00-0 Torch Holder Long Rod Clamp Assembly



Optional accessories for variety of applications



PDT-0466-55-00-00-0 Cable anchor



ZSP-0466-46-00-00-1 Extended cross-slide 0-76 mm (0-3") up-down, 0-35 mm (0-1.38") left-right



PRD-0466-43-00-00-0 Torch Extension Arm



ZRZ-0466-19-00-00-0 Torch clamp 22-35 mm



WLK-0476-20-01-00-0 **Short Rod Clamp**

Optional accessories for multi-surface guiding and variety of applications



PRW-0466-65-00-00-1 Low guide arms (set of 2 pcs)







PRW-0466-66-00-00-1 High guide arms (set of 2 pcs)



PRW-0466-41-00-00-1 Edge following guide arms (set of 2 pcs)







PRW-0466-42-00-00-1 Adjustable guide arms (set of 2 pcs) pcs)

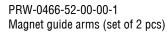


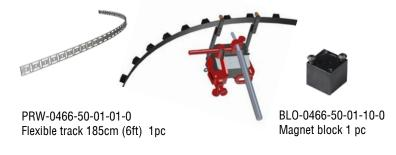






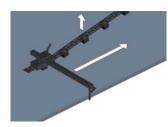
PRW-0466-50-02-00-1 Track following guide arms (set of 2 pcs)







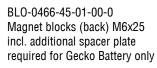
UST-0466-53-00-00-0 Guide adjustment tool to position the track parallel to the edge







BLO-0466-44-01-00-0 Magnet blocks (front) M5x25







PDT-0466-40-00-00-0 **Dual Torch Mount**

More information at www.promotech.eu







Your local dealer:

All information is subject to change without notice. 1602